

If you have your "How to Register Information Handout" with your Agency Account Number, click here: REGISTER

If you are uncertain if your agency has an agreement with MissionInsite see our client list page.

If your agency is a client and you do not have the agency **"How to Register Information Handout"**, contact your regional agency to obtain your agency **"How to Register Information Handout."** 

This includes the registration process, system orientation information and the agency account number. Then click on the Register button above.

**NOTE:** If you have issues when you attempt to register **please do not make multiple attempts at registration** contact MI SUPPORT.

#### How to Register



For Faith & Nonprolit Group

#### 1. Open Your Browser

Navigate to: Missioninsite.com. Mouse over the Citent Center button on the home page. Select Registration. On the new Registration Information page cick REGISTER.

Enter Your Unique AGENCY ACCOUNT ID #: XXXXX

#### 2. Begin the Registration Process

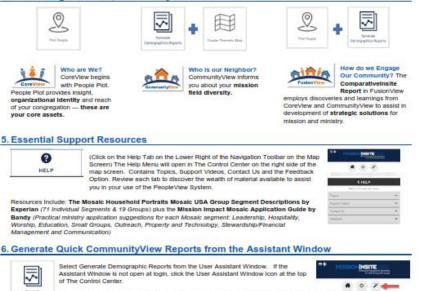
- a. Select your city and your church.
- b. Complete boxes creating your unique User Name and Password
- c. Review terms, check the Accept Terms box and click Register. You will receive an email entitled "Confirm Your Email" asking to confirm your email address which contains a link to activate your account. <u>This link will be valid for 24 hours</u>. Following your account activation, a new window will open to enter your User Name and Password to login to the PeopleView<sup>TM</sup> System. Check your Sparn/Junk box if the email does not appear in your linbox.
- d. For future logins, hover over Client Center button on the MissionInsite Home Page and select "login" from the drop down menu.
  e. Do not make multiple attempts at registration. If a problem occurs, please contact us for support. 677-230-3212 Ext. 1011 or
- misupport@missioninsite.com
  f. Only one User Name and Password per user. For users with multiple agency relationships (i.e. a local church AND agency user),
- please contact your agency administrator to add additional study area options to your login.

#### 3. User Assistant Screen



The User Assistants Screen provides access to essential tools most often used in the PeopleView™ System. Resources are organized by theme and through a series of guided questions will assist the user in accomplishing the selected task. Click each button to view these key resources.

#### 4. Introducing CoreView, CommunityView and FusionView



Generate Demographics Reports will assist users in rapid and easy creation & customization, for all geographies, of Quickinsite<sup>TM</sup>, Executiveinsite<sup>TM</sup>, Fullinsite<sup>TM</sup>, or Quad<sup>TM</sup> Reports such as Ministryinsite and ReligiousInsite.

### Archdiocese of Milwaukee

### Agency Account # TX8F6



**Three Essential Views to Advance Your Mission** 



Organizational Identity Who Are We?



## Mission Field Diversity Who is Our Neighbor?



Ministry Solutions Engaging Mission



Love Them!

Learn Who is Our Neighbor?





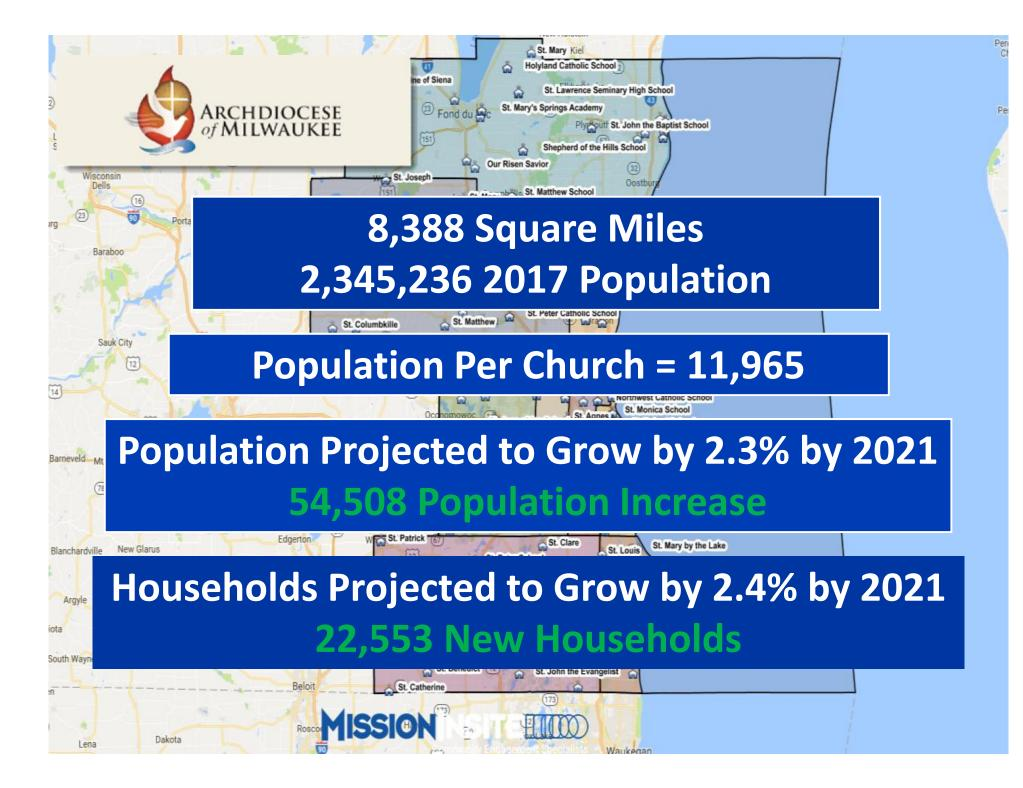
Love Them!

Lead **Engaging Mission** 





**MissionInsite Data Sources – 4 Types** (1) Synergos (Demographic Data) (2) Experian (Mosaic/Simmons Market Research – Behavioral Data) (3) Quadrennium (Religious Data) (4) Epsilon (Demographic Data HH Level) (Neighbor Center - Optional Addition)





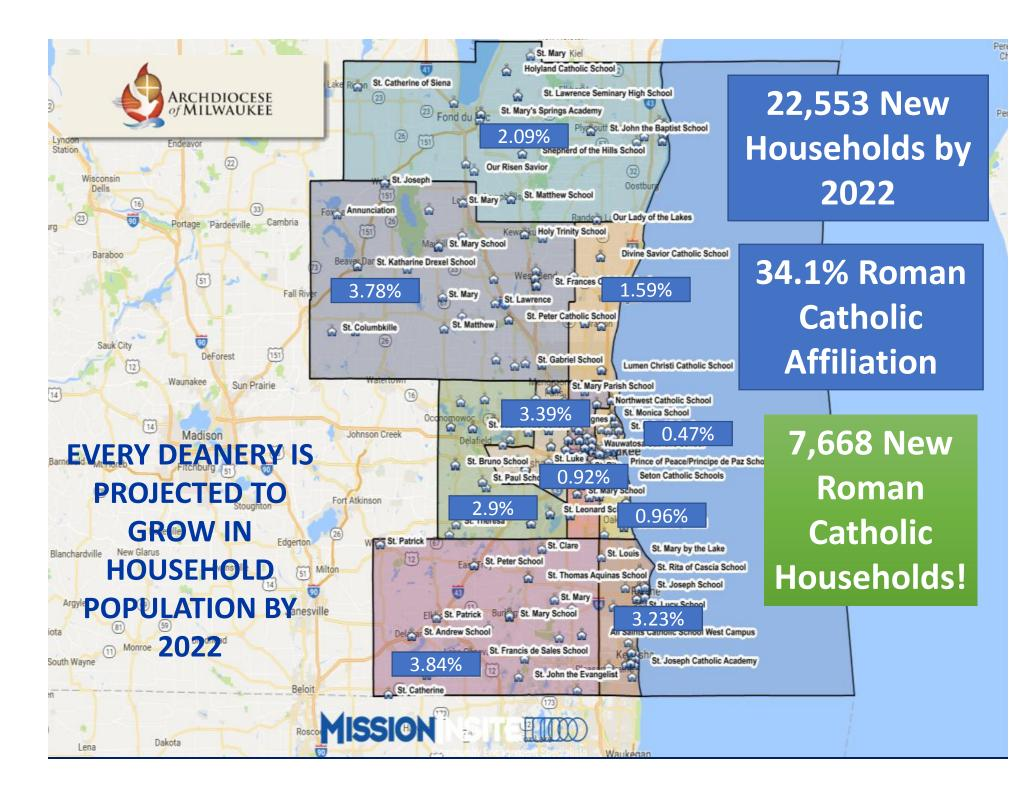
## The STORY - 2017 Quadrennium Survey

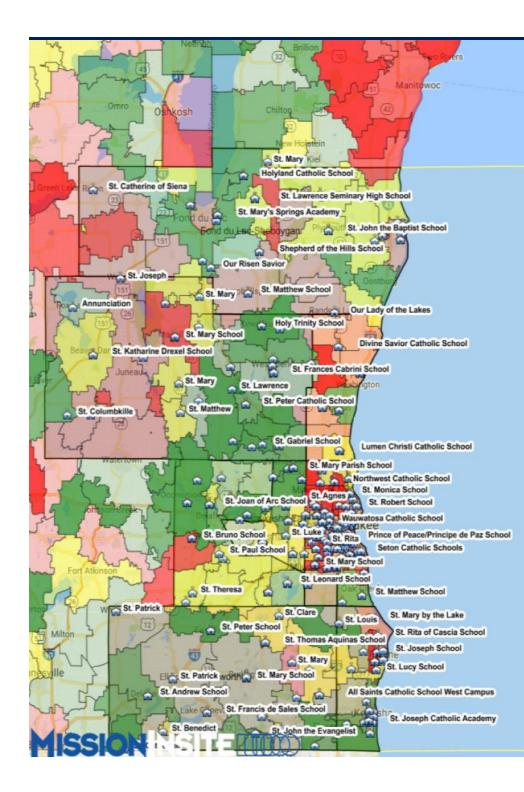
Nationally 21.2 % Identified a Catholic Preference (20.1% in 2012) In Archdiocese 23.2 % Identify a Catholic Preference (21.9% in 2012)

### Nationally 32.5 % Identified a Roman Catholic Affiliation (39.2 % in 2012) In Archdiocese 34.1 % Identify a Roman Catholic Affiliation (39.3 % in 2012)

Nationally 65.5 % Indicate No Faith Involvement (61 % in 2012) In Archdiocese 62.27 % Indicate No Faith Involvement (58.7 % in 2012)

In Archdiocese Faith Involvement Declined by -10.1 % Over 10 Years

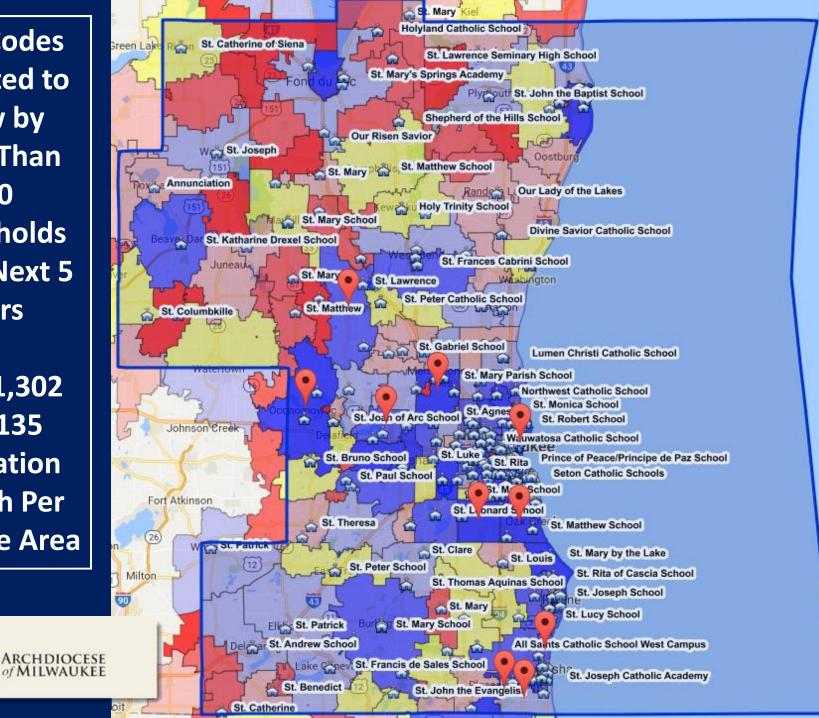




Community Engagement Specialists For Faith & Norprofit Groups									
Laye	rs								
	Agency Boundary								
	Deaneries								
Churches 315 Churches Plotted									
Item		# Plotted	% Plotted						
ធំ	Churches	315	100.00 %						
	Total	315	100.00 %						
	Less th Betwee Betwee Betwee Betwee	en 0 and 1 en 1 and 2 en 2 and 3 en 3 and 4 en 4 and 5	Change						

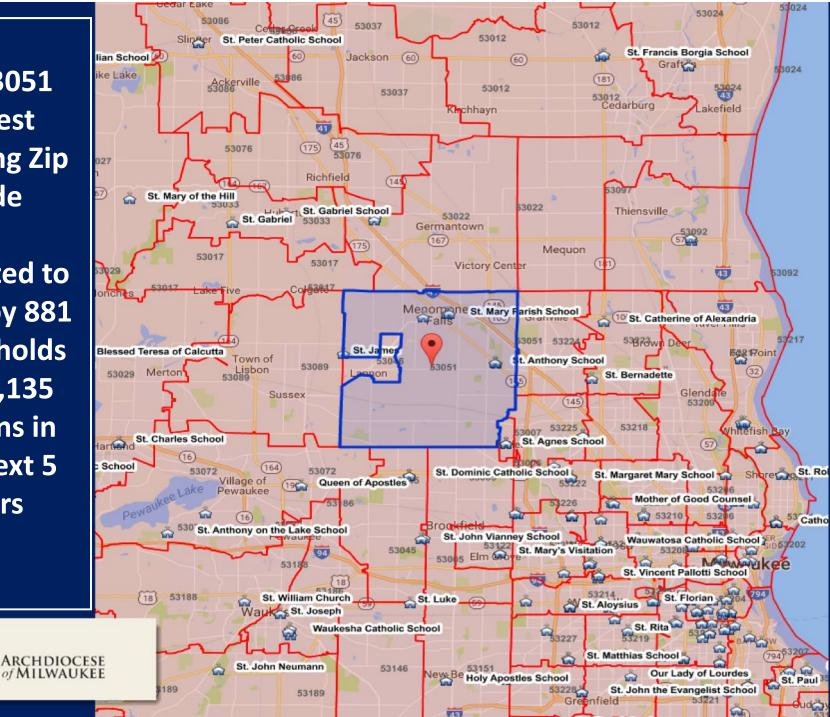
8 Zip Codes Projected to Grow by More Than 500 Households in the Next 5 Years

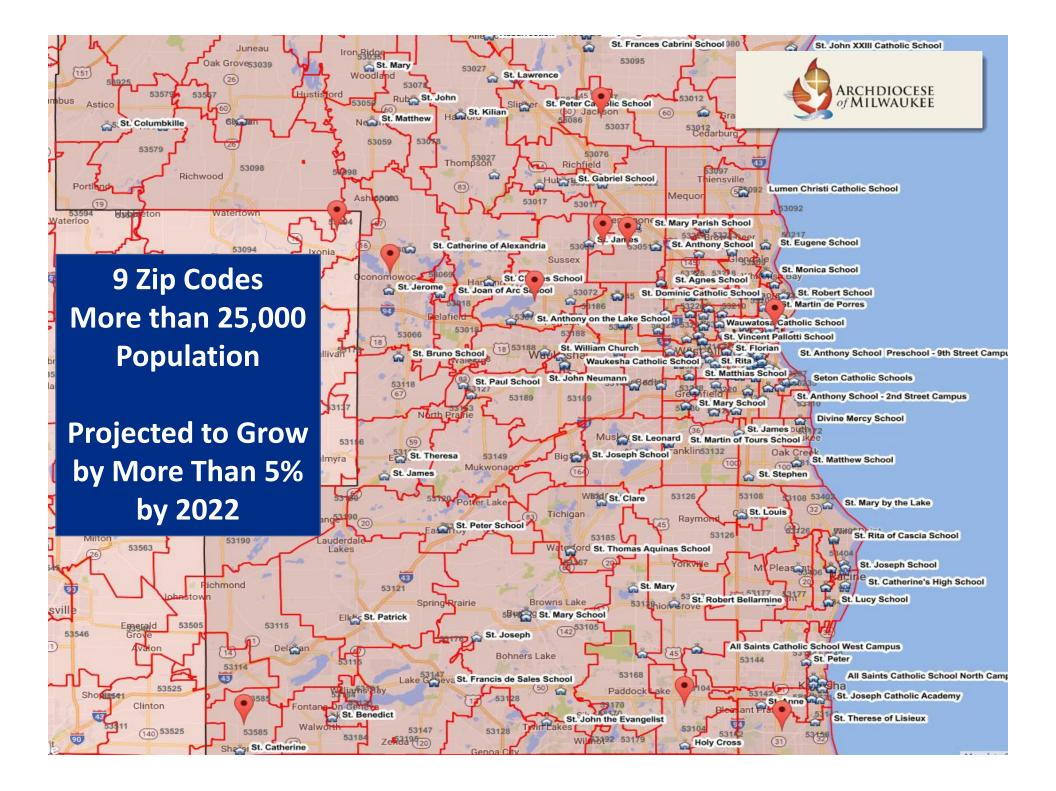
From 1,302 to 2,135 Population Growth Per Zip Code Area



Zip 53051 Fastest Growing Zip Code

Projected to Grow by 881 Households and 2,135 Persons in the Next 5 Years





5 Zip Codes With 2017 Asian Population More than 2,000

Annunc

(33)

Beave

st. Columb

Milfo

Jefferson

(106)

Cold Spring

Aills

(89)

(26

Fort Atkinson

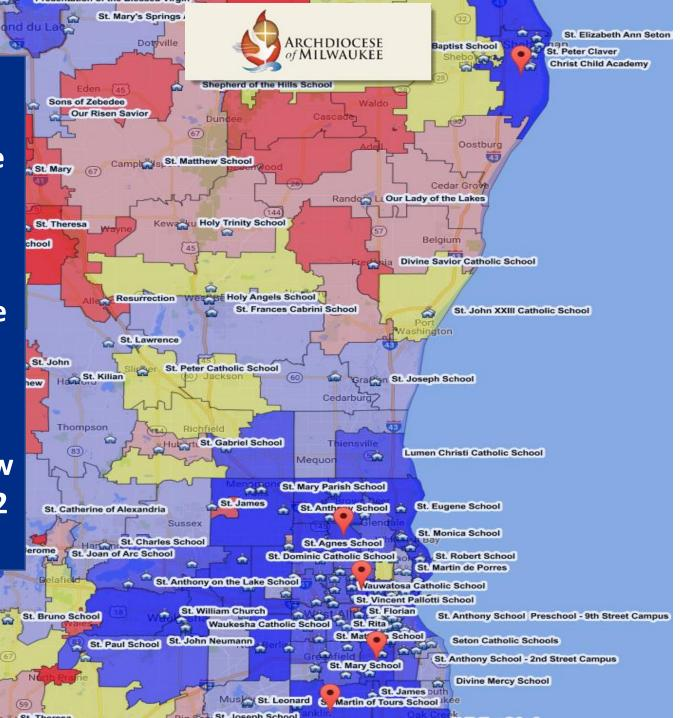
2017 Asian Population in the Archdiocese is 59,559

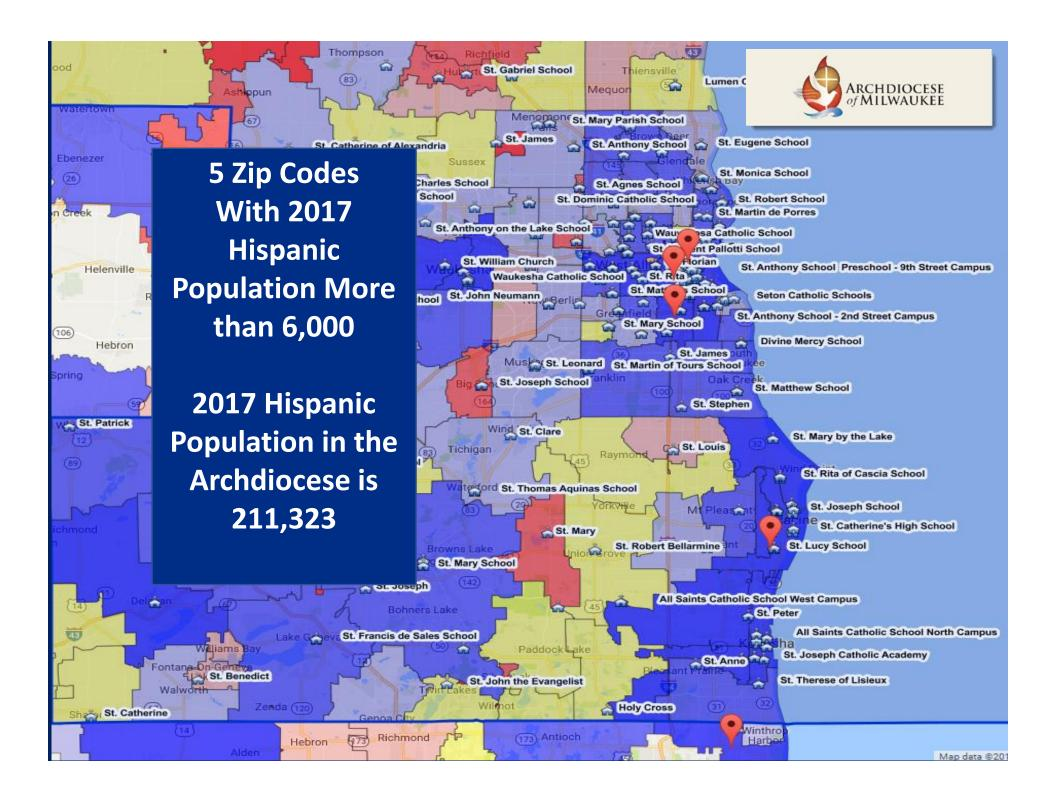
Projected to Grow by 2.62% by 2022 to 62,892

Helenville

Hebron

(18)









### What About Phase of Life?

#### PHASE OF LIFE

The Phase of Life analysis provides insight into the age distribution of a population across the different stages of life experience. It can reveal a community in transition. Pay special attention to the color codes of the Change column (far right below). It will immediately indicate which phases are increasing or decreasing as a percentage of the population.

Phase of Life	2010	2017	2022	2027	2010%	2017%	2022%	2027%	Estimated 10 Year %pt Change 2017 - 2027
Before Formal School Ages 0 to 4	ing 151,682	136,137	135,569	138,057	6.5%	5.8%	5.6%	5.6%	-0.2%
		150,157	155,509	138,037	0.5%	5.070	5.0%	5.0%	-0.270
Required Formal Scho Ages 5 to 17	416,798	382,337	364,170	355,627	17.9%	16.3%	15.2%	14.5%	-1.8%
College/Career Starts	ř.								
Ages 18 to 24	219,832	248,181	251,096	243,886	9.5%	10.6%	10.5%	9.9%	-0.7%
Singles & Young Fami	lies								
Ages 25 to 34	303,090	286,884	301,851	321,123	13.0%	12.2%	12.6%	13.1%	0.8%
Families & Empty Nes	sters								
Ages 35 to 54	658,673	595,928	572,504	569,339	28.3%	25.4%	23.9%	23.2%	-2.2%
Enrichment Years Sin	g/Couples								
Ages 55 to 64	276,490	327,125	330,657	306,294	11.9%	13.9%	13.8%	12.5%	-1.5%
Retirement Opportur	nities								
Age 65 and over	299,304	368,644	443,897	523,130	12.9%	15.7%	18.5%	21.3%	5.6%



### What About School Aged Children?

School Aged Children	2010	2017	2022	2010%	2017%	2022%	Estimated 5 Year %pt Change 2017 - 2022
Early Elementary							
Ages 5 to 9	156,204	142,797	135,680	37.5%	37.3%	37.3%	-0.1%
Late Elementary-Middle School							
Ages 10 to 14	160,223	145,959	139,843	38.4%	38.2%	38.4%	0.2%
High School							
Ages 15 to 17	100,371	93,581	88,647	24.1%	24.5%	24.3%	-0.1%

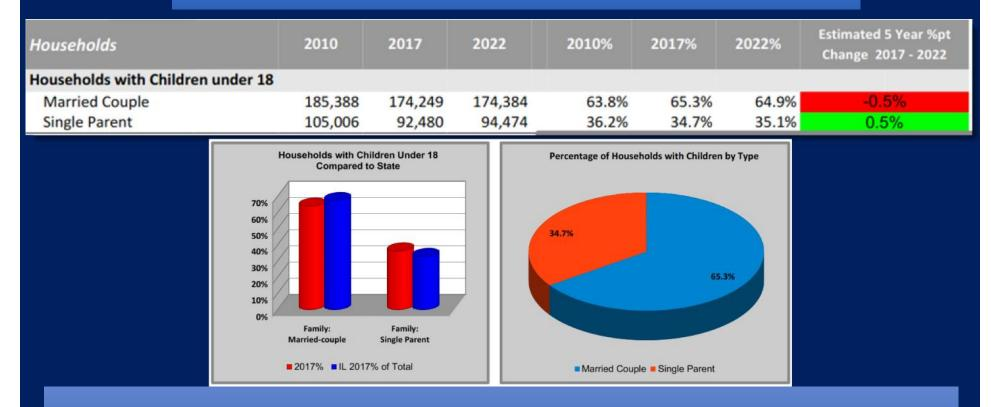


### by 18,167 children or approximately 4.9% from 2017 to 2022

Elem/Mid	Early Elem Late Figh School Elem/Mid
2017% 2022%	2017 to 2022 Change



### What About Families With Children Under Age 18?



In 2017 65.3% of Families With Children Were Married Couples and 34.7% Were Single Parents By 2021 Single Parents Will Increase to 35.1%



#### What About Income?

Income Trends	2010	2017	2022	2010%	2017%	2022%	Estimated 5 Year %pt Change 2017 - 2022
Households						_	
Less than \$10,000	55,986	57,343	51,283	6.1%	6.2%	5.4%	-0.8%
\$10,000 to \$14,999	48,258	44,390	41,439	5.2%	4.8%	4.3%	-0.4%
\$15,000 to \$24,999	97,869	92,916	88,974	10.6%	10.0%	9.3%	-0.6%
\$25,000 to \$34,999	97,998	92,121	86,145	10.6%	9.9%	9.0%	-0.9%
\$35,000 to \$49,999	131,259	124,407	119,862	14.3%	13.4%	12.6%	-0.8%
\$50,000 to \$74,999	180,613	174,808	176,101	19.6%	18.8%	18.5%	-0.3%
\$75,000 to \$99,999	125,766	124,266	128,545	13.7%	13.4%	13.5%	0.1%
\$100,000 to \$149,999	119,853	135,558	152,768	13.0%	14.6%	16.0%	1.5%
\$150,000 to \$199,999	34,001	48,861	59,137	3.7%	5.2%	6.2%	1.0%
\$200,000 or more	29,392	36,144	49,113	3.2%	3.9%	5.2%	1.3%
Totals	920,995	930,814	953,367				

The Average Household Income in the Archdiocese is \$75,054 in 2017 up from \$72,511 in 2016 and is projected to grow by 8.7% to \$81,580 by 2022.



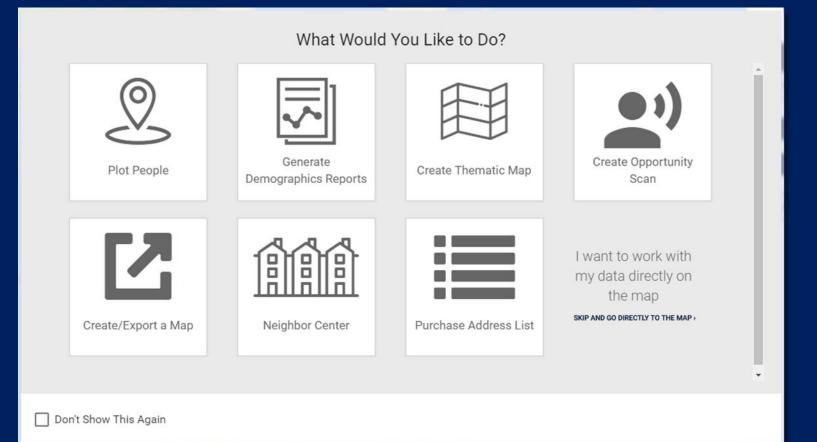
## **New User Interface**

✓ Increased Scalability
 ✓ Enhanced Security
 ✓ State of the Art Technology

- Industry Standard Icons and Hints
- Navigation Bar Replacing Drop Downs
- Toolbar for Commonly Used Tools
- Control Center Providing Additional System Options



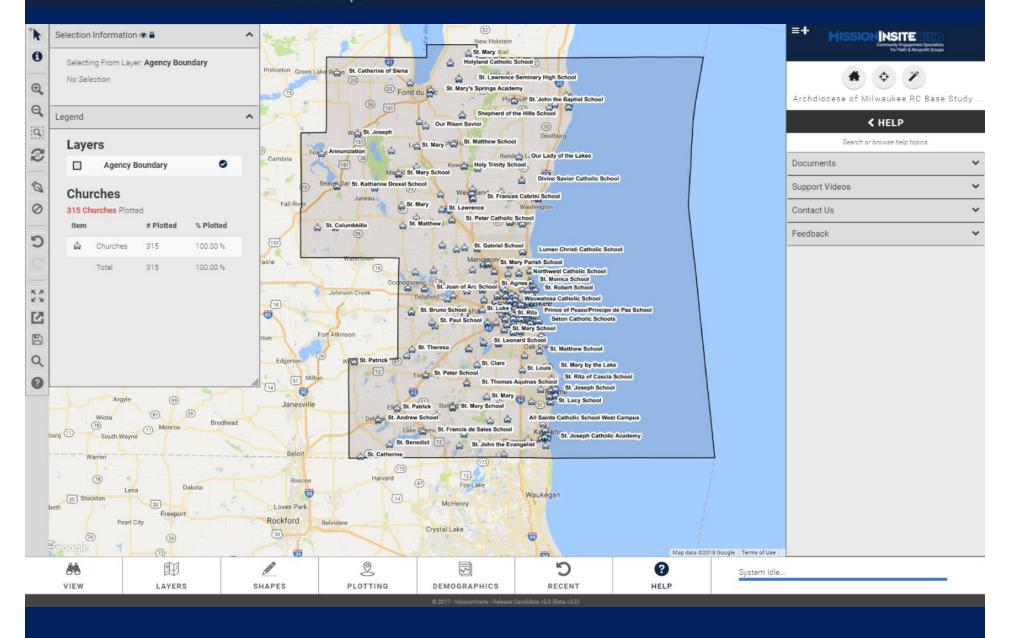
## New UI – User Assistants



© MissionInsite, LLC

## MISSION NSITE COMMUNITY Engagement Specialists

for Faith & Nonprofit



#### **MISSION NSITE Community Engagement Specialists** for Faith & Nonprofit \* St. Mary Kiel =+ MISSIO) NSITE Holyland Catholic School 2) 41 ŵ nity Engagement Specialists For Faith & Nonprofit Groups Princeton Green Lake Ricon St. Catherine of Siena 0 St. Lawrence Seminary High School 5 6 3 Fond du St. Mary's Springs Academy Plycoutt St. John the Baptist School (26) പ്പി 2 0 (FT) (151) Shepherd of the Hills School ä Archdiocese of Milwaukee RC Base Study ... **Our Risen Savior** Q W St. Joseph Oostburg Les St. Mary Dogs St. Matthew School (151) **K**LAYERS Q Fox Annunciation ŵ Randen Li Our Lady of the Lakes Cambria (26) Kewzeku Holy Trinity School Display boundaries and landmarks. 151 Mar St. Mary School I **Divine Savior Catholic School** Beaver Dar St. Katharine Drexel School Agency Boundaries 1 V 73 ww (33) St. Frances Cabrini School Juneau Hund Fall Riv 0 St. Mary Washington St. Lawrence Agency Locations () ~ Ö St. Peter Catholic School St. Matthew w wracon St. Columbkille 0 Custom Boundaries 🚯 ~ (26) (151) 1 ធំធំ St. Gabriel School Lumen Christi Catholic School Standard Layers () V 5 Menomon St. Mary Parish School Prairie (16) Northwest Catholic School 1 Sei. St. Monica School Landmarks 0 × Occnomowoc St. Agnes St. Joan of Arc School St. Robert School Johnson Creek Delafield Sa Wauwatosa Catholic School (18) oukee St. Bruno School shan St. Luke St. Rita Prince of Peace/Principe de Paz School R 7 90 -Seton Catholic Schools St. Paul School 1 3 St. m. St. Mary School Fort Atkinson 2 0 ghton St. Leonard School Oak GrerSt. Matthew School St. Theresa ŝ B (26 W St. Patrick Edgerton St. Clare (6) St. Louis St. Mary by the Lake Eas St. Peter School 12 St. Rita of Cascia School Milton Q 51 St. Thomas Aquinas School 14 St. Joseph School **GRAP** 43 90 St. Mary Goodanesville St. Lucy School 8 3 M(31) Elles St. Patrick Burg St. Mary School Map data ©2018 Google | Terms of Use ALLC P 2 0 all a 5 System Idle. LAYERS SHAPES PLOTTING HELP VIEW DEMOGRAPHICS RECENT



# **Chuck Salter**

## csalter@MissionInsite.com

## 877-230-3212 Ext. 1008

